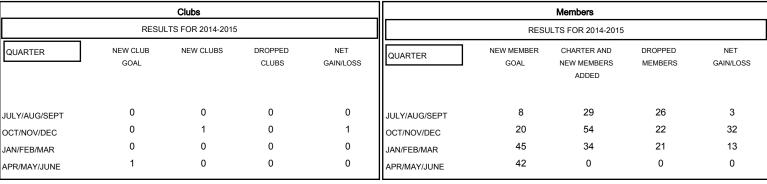


MONTHLY MEMBERSHIP PROGRESS REPORT

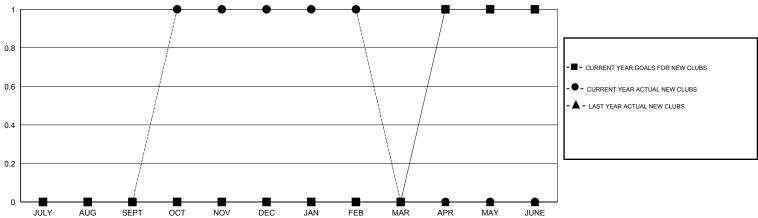
District 13 B

Results as of: 2/28/2015

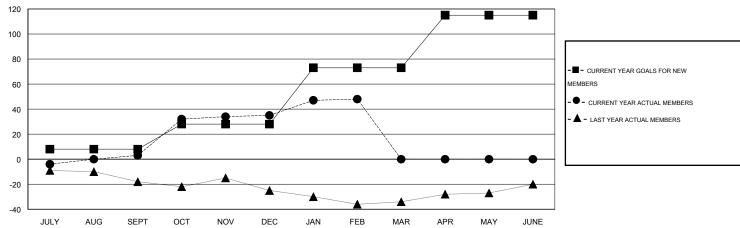




GOALS AND ACTUAL NEW CLUBS CUMULATIVE



GOALS AND ACTUAL MEMBERS CUMULATIVE



DROPPED CLUBS: 0		39 CLUBS OF 56 ADDED 1 OR MORE NEW MEMBERS	GENDER DISTRIBUTION MALE 1,48 FEMALE 439
DROPPED MEMBERS			FEWALE 403
DECEASED CLUB CANCELLED	8 0	CLICK HERE FOR HEALTH ASSESSMENT DATA	FAMILY UNIT MEMBERS
OTHER	61		HEAD OF HOUSEHOLD
TOTAL	69		NON-HEAD OF HOUSEHOLD

374183191

1,481 (77.14%) 439 (22.86%)